

20-Watt & 30-Watt Multicrystalline Photovoltaic Modules

BP SX 20 and BP SX 30 photovoltaic modules are part of BP Solar's SX module series, providing cost-effective photovoltaic power for DC loads with moderate energy requirements. With 36 multicrystalline cells in series, they charge batteries efficiently in virtually any climate. Typical commercial applications of these modules, which generate nominal maximum power of 20 watts and 30 watts respectively, include remote telemetry, instrumentation systems, security sensors, signals, and landbased navigation aids.

These modules are available in three configurations: the M configuration, which includes the versatile Multimount™ frame and an output cable; the D configuration, which mounts directly to many surfaces without additional hardware; and the U configuration, which includes the heavy-duty Universal frame and a high-volume junction box with dual-voltage output. In all configurations, cells are laminated between sheets of ethylene vinyl acetate (EVA) and high-transmissivity low-iron 3mm tempered glass.


# BP SX 20M and BP SX 30M

The BP SX 20M and 30M are general-purpose PV modules intended for single-module 12-volt applications with DC system voltage not exceeding 30 volts. Output is via a 4.6m (15-foot) PVC-jacketed cable which terminates in a low-profile junction box on the module back. Epoxy-potted in the box, module electrical connections are sealed against corrosion and effectively strain-relieved.



Multimount Frame

The Multimount™ frame of the BP SX 20M and 30M provides great flexibility in mounting approach. Oriented parallel to the edge and back of the module, its dual channels accept the heads of 5/16" or 8mm hex bolts, allowing the module to be mounted from the side or back. Bolts may be located anywhere along the channels, a configuration which prevents them from turning during tightening and allows installation with just one wrench.



**Direct-Mount Frame** 

# BP SX 20D and 30D

The Direct-Mount frame of the BP SX 20D and 30D enables these modules to be mounted on many surfaces (roofs, walls, etc.) without additional mounting hardware. Their electrical output circuitry and limitations are identical to the M configuration modules.



Universal Frame


## BP SX 20U and 30U

The BP SX 20U and 30U are designed primarily for industrial use and other particularly demanding applications. Their rugged Universal frame is suitable for severe duty, and exceeds the requirements of all certifying agencies.

## **Limited Warranties**

- Power output for 10 years;
- Freedom from defects in materials and workmanship for 1 year.

See our website or your local representative for full terms of these warranties.



BP SX 20U and 30D

# High-Capacity Versatile Junction Box

The large (411cc, 25 cubic inches) junction box of the U modules is raintight (IP54 rated) and accepts PG13.5 or 1/2" nominal conduit or cable fittings. With its six-terminal connection block, it enables most system array connections (putting modules in series or parallel) to be made right in the junction box. Optionally, this junction box can be fitted with:

- · blocking and bypass diodes;
- an oversize terminal block which accepts conductors up to 25mm² (AWG #4); standard terminals accept up to 6mm² (AWG #10);
- a Solarstate™ charge regulator. The BP SX 20U and 30U junction box may be field-wired to provide 12V or 6V nominal output. Six-volt modules are intended to support 6V loads, and are not recommended as series elements in higher voltage arrays. The BP SX 20U and 30U are approved by Factory Mutual Research for application in NEC Class 1, Division 2, Groups C & D hazardous locations.







## Quality and Safety

All BP SX 20 and 30 modules are manufactured in ISO 9001-certified factories and are:

- certified by TÜV Rheinland as Class II equipment and for use in systems with voltage up to 1000VDC (U only; D and M models are certified to 30V);
- listed by Underwriter's Laboratories for electrical and fire safety (Class C fire rating);
- compliant with the requirements of IEC 61215, including:
  - repetitive cycling between -40°C and 85°C at 85% relative humidity;
  - simulated impact of 25mm (one-inch) hail at terminal velocity:
  - a "damp heat" test, consisting of 1000 hours of exposure to 85°C and 85% relative humidity;
  - a "hot-spot" test, which determines a module's ability to tolerate localized shadowing (which can cause reversebiased operation and localized heating);
  - static loading, front and back, of 2400 pascals (50 psf); front loading (e.g. snow) of 5400 pascals (113 psf,U only).

## Mechanical Characteristics

#### Weight

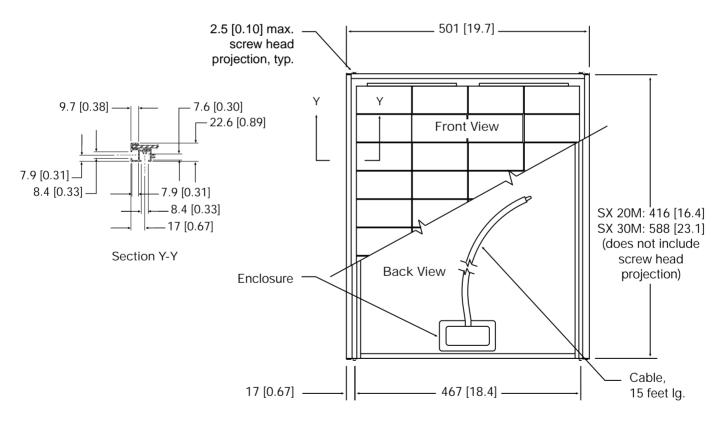
BP SX 20M, BP SX 20D 2.5 kg (5.6 pounds) BP SX 20U 3.0 kg (6.5 pounds) BP SX 30M, BP SX 30D 3.5 kg (7.7 pounds) BP SX 30U 3.9 kg (8.5 pounds)

#### **Dimensions**

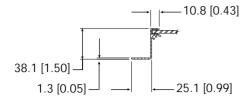
Unbracketed dimensions are in millimeters. Bracketed dimensions are in inches. Overall tolerances ±3mm (1/8")

#### **Output Cable**

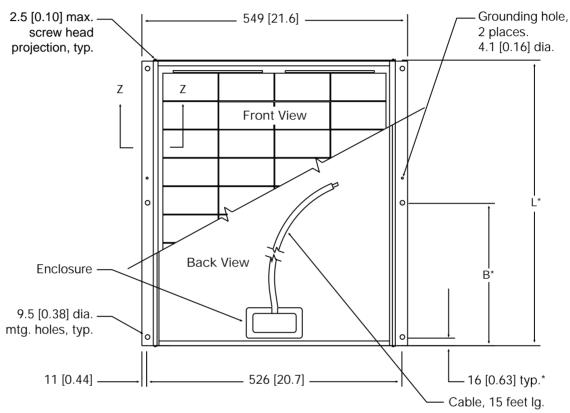
BP SX 20M, SX 20 D 1mm² (AWG 18-2) BP SX 30M, SX 30 D 2.5mm² (AWG14-2)



BP SX 20M, BP SX 30M



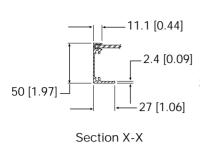
Section Z-Z

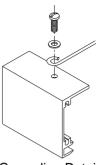


BP SX 20D, BP SX 30D

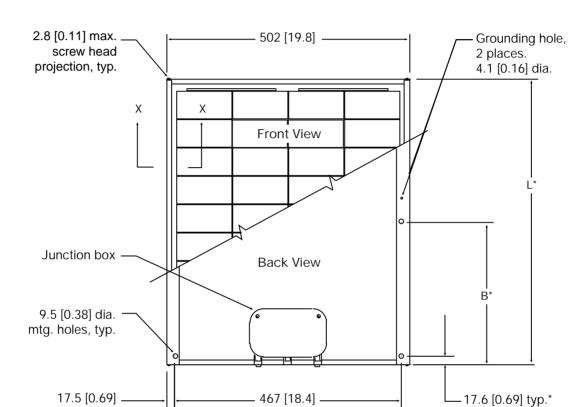
|           | L*                   | B*                   |
|-----------|----------------------|----------------------|
| BP SX 20D | <u>417</u><br>[16.4] |                      |
| BP SX 30D | 588<br>              | <u>294</u><br>[11.6] |

Note:
\* dimensions do not include screw head projection.





Grounding Detail



BP SX 20U, BP SX 30U

|           | L*                   | B*                   |
|-----------|----------------------|----------------------|
| BP SX 20U | <u>419</u><br>[16.5] | <u>210</u><br>[8.3]  |
| BP SX 30U | 589<br>[23.2]        | <u>295</u><br>[11.6] |

Note: \* dimensions do not include screw head projection.

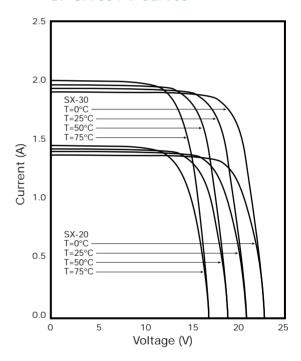
## Electrical Characteristics<sup>1</sup>


|  | BP SX 20          | BP SX 30 |  |
|--|-------------------|----------|--|
| Maximum power (P <sub>max</sub> ) <sup>2</sup> | 20W               | 30W      |  |
| Voltage at P <sub>max</sub> (V <sub>mp</sub> ) | 16.8V             | 16.8V    |  |
| Current at P <sub>max</sub> (I <sub>mp</sub> ) | 1.19A             | 1.78A    |  |
| Warranted minimum P <sub>max</sub>             | 18W               | 27W      |  |
| Short-circuit current (I <sub>SC</sub> )       | 1.29A             | 1.94A    |  |
| Open-circuit voltage (V <sub>OC</sub> )        | 21.0V             | 21.0V    |  |
| Temperature coefficient of I <sub>SC</sub>     | (0.065±0.015)%/°C |          |  |
| Temperature coefficient of V <sub>OC</sub>     | -(80±10)mV/°C     |          |  |
| Temperature coefficient of power               | -(0.5±0.05)%/°C   |          |  |
| NOCT <sup>3</sup>                              | 47±2°C            |          |  |

## Notes

- 1. These data represent the performance of typical modules in 12V configuration as measured at their output, and do not include the effect of such additional equipment as diodes. The data are based on measurements made in accordance with ASTM E1036 corrected to SRC (Standard Reporting Conditions, also known as STC or Standard Test Conditions), which are:
  - illumination of 1 kW/m<sup>2</sup> (1 sun) at spectral distribution of AM 1.5 (ASTM E892 global spectral irradiance);
  - cell temperature of 25°C.
- 2. During the stabilization process which occurs during the first few months of deployment, module power may decrease approximately 3% from typical P<sub>max</sub>.
- 3. The cells in an illuminated module operate hotter than the ambient temperature. NOCT (Nominal Operating Cell Temperature) is an indicator of this temperature differential, and is the cell temperature under Standard Operating Conditions: ambient temperature of 20°C, solar irradiation of 0.8 kW/m², and wind speed of 1m/s.

## BP SX 30 I-V Curves







This publication summarizes product warranty and specifications, which are subject to change without notice and should not be used as the definitive source of information for final system design. Additional warranty and technical information may be found on our website www.bpsolar.com or may be obtained from your local representative.



Printed on recycled paper with vegetable based inks.